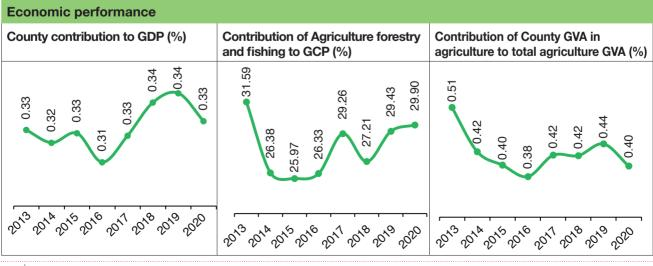
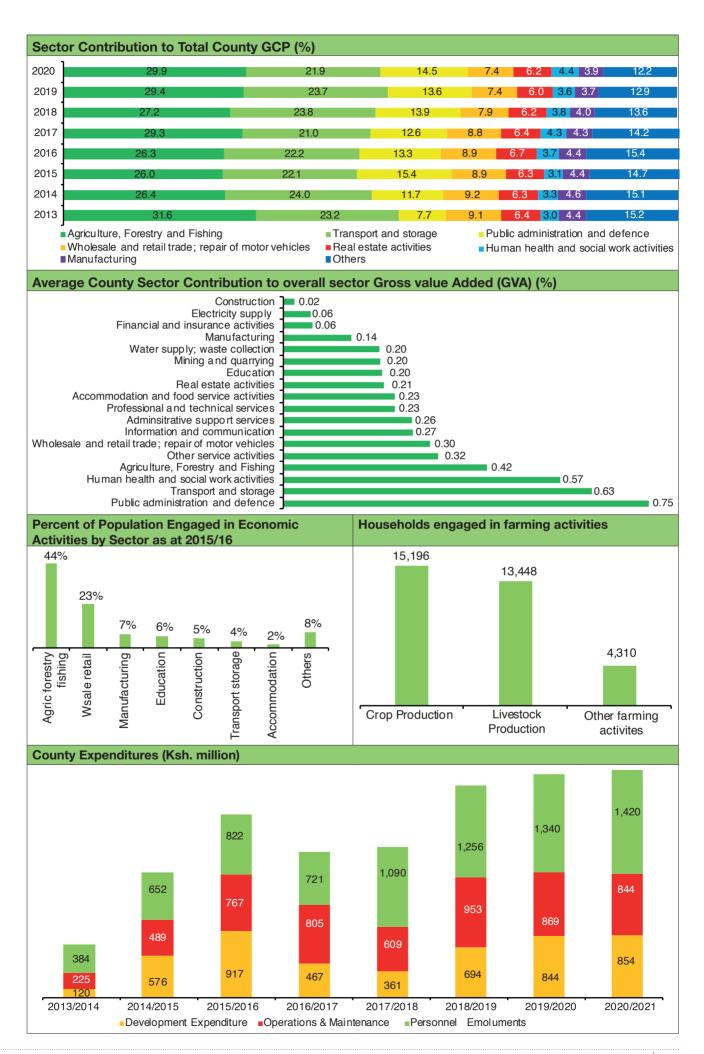
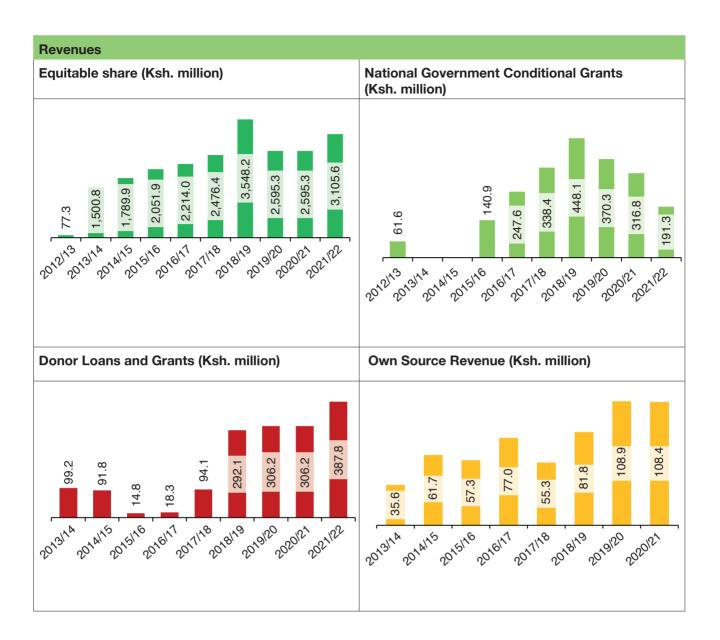
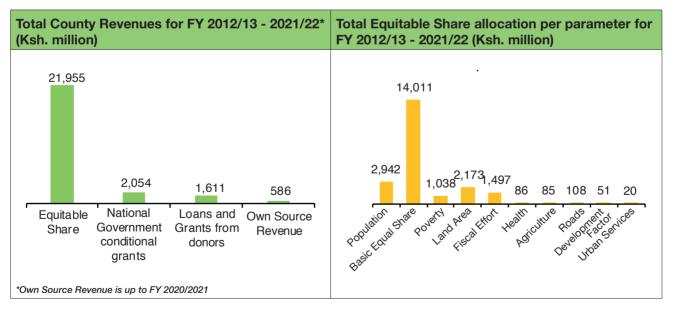
LAMU COUNTY

County Headquarter	Lamu	Lamu					
Regional bloc	Frontier Counties Development Council & Jumuia ya Kaunti za Pwani						
Demographic data	2009	Rank	2019	Rank			
Population	101,539	47	143,920	47			
Rural	81,301	44	105,474	45			
Urban	20,238	47	38,446	43			
Population distribution (2019 Census)	Cohorts	Female	Male	Total			
	0-5	11,042	11,618	22,660			
	6-14	16,314	16,983	33,297			
	15-35	24,247	28,468	52,715			
	36-60	12,455	15,045	27,500			
	61+	3,754	3,986	7,740			
	2009	Rank	2019	Rank			
Households	22,554	47	37,963	47			
Rural	17,725	44	27,749	45			
Urban	4,829	47	10,214	44			
Households size	4.6	26	4.2	25			
Surface area (Sq. km)	6,273		6,273				
Population Density (people per sq. km)	16	40	23	39			
Sub counties	2						
Constituencies	2						
Wards		10					
Dominant economic activity	Agriculture, forest- ry and fishing	Cashew nut, Mango, Coconut					
Poverty Levels	2005/06	Rank	2015/16	Rank			
Poverty headcount	32.7	40	28.5	36			
Poverty gap	6.3	44	5.5	42			
Poverty severity			1.8	42			
Food poverty	2015/16						
Poverty headcount	19.9						
Poverty gap	4.8			2			
Poverty severity	1.8		40				
Child Poverty	2015/16		Rank				
0-5 Years	28.3		33				
6-13 Years	31.9		37				
14-17 Years	39.9		31				
0-17 Years	32.2		37				
Gini Coefficient	36.7		17				
Age Dependency Ratio	87.8			24			
Old Age Dependency Ratio	8.1			18			
Child Dependency Ratio	79.9			24			









Socio-economic outcomes				
Health				
Health outcomes	2012/13	Rank	2019	Rank
Child immunization (%)	66.6	19	94.4	24
People Living with HIV	800	46	2,319	46
Deliveries at health facility (%)	29.6	28	82.1	32
Deliveries at fleath facility (70)	<u>'</u>		82.1 32 Rank	
Total Fertility Rate	2019 2.7		43	
Infant Mortality Rate (Per 1,000 Live Births)	37.5		14	
Under five Mortality Rate (Per 1,000 Live Births)	60.2		13	
Maternal Mortality Rate (100,000 Live Births)	306		29	
inaternal Mortality Hate (100,000 Live Biltins)	Male	Rank	Female	Rank
Life Expectancy at Birth (Years), 2019	64.1	6	68.9	12
			18.9	10
Life Expectancy at 60 (Years), 2019	17.7 1		<u>'</u>	
Mouhidity (Sigle/inityad) (0/)	2015/16		Rank	
Morbidity (sick/injured) (%)	25 Dubl		16	
Health facilities (2020)	Publ	IC	Private	
No. of health facilities Level 5 / 6	0		0	
No. of health facilities Level 4	3		2	
No. of health facilities Level 3	3		4	
No. of health facilities Level 2	32		15	
Health infrastructure and Personnel	2019		Rank	
Bed density per 10,000 population	10		30	
Health-workers per 10,000 population	25		5	
Health Expenditure	2019		Rank	
Average out of pocket outpatient expenditure (Ksh.)	2,191		16	
Average out of pocket inpatient expenditure (Ksh.)	363		32	
Health Insurance	2015/16		Rank	
Insurance coverage (%)	7.9		35	
Education				
Education Outcomes	2009	Rank	2019	Rank
Population with primary education (%)	53.9	28	55.9	10
Population with secondary education (%)	13.3	35	19.4	33
Population with complete Primary or Higher education (%)			64.5	34
Pre-Primary School Net Enrolment Rate (%)			63.2	36
Primary School Net Enrolment Rate (%)			74.3	35
Secondary School Net Enrolment Rate (%)			28.7	36
	2009	Rank	2015/16	Rank
Literacy levels (%)	73.2	21	88	33
Education Outcomes	2009	Rank	2015/16	Rank
Primary school net attendance rates (%)	74.7	33	75.4	36
Secondary school net attendance rates (%)	16.4	34	32	27
School Infrastructure, 2019				
No of schools	Public		Private	
ECDE centres	136		55	
Primary schools	109		28	
Secondary schools	21		3	
No. of teachers	Public		Private	
ECDE centres	244		117	
Primary schools	942		343	
Secondary schools	325)		29
Pupils Teachers Ratio (PTR)	Public		Pri	vate
ECDE centres	26		25	
Primary schools	30		12	
Secondary schools	22		11	

	2019 53.7		Rank 36	
Public Primary schools connected to electricity (%)				
Water & Sanitation	2009	Rank	2019	Rank
Households accessing safe drinking water (%)	54.9	19	68.8	13
Households accessing improved sanitation (%)	57.1	27	66.6	35
Energy	2009	Rank	2019	Rank
Households accessing electricity (%)	17	12	43.6	15
Roads	2019		Rank	
Rural Access Index (RAI)-%	13		42	
ICT	2019		Rank	
Population accessing internet (%)	12.6		16	
Population owning mobile phones (%)	45.2		20	

